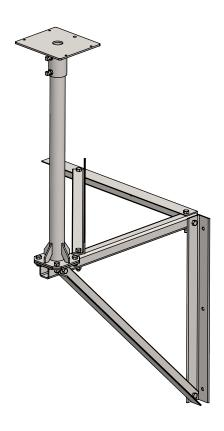
# WL4-237X (0)-SLHPA



SYM	PART#	DESCRIPTION	QTY.
1	AB1320HD	HORIZONTAL ANGLE 3/16"x2-1/2"x2-1/2"L x 32", HDG	1
2	AB1321HD	VERTICAL ANGLE 3/16"x2-1/2"x2-1/2"L x 31", HDG	1
3	AB1322HD	HORIZONTAL BRACE ANGLE 3/16"x2"x2"L x 35-3/16", HDG	1
4	AB1323HD	VERTICAL BRACE ANGLE 3/16"x2"x2"L x 42-1/16"", HDG	1
5	AB1324HD	mounting arm ass'y, hdg	1
6	AS REQ'D	mast ass'y(diameter & height), hdg	1
7	H1-0500-300	1/2"x3" BOLT GR.5, Z/P	4
8	H1-0500-125	1/2" x 1-1/4" BOLT GR.5, Z/P	6
9	H4-0500LW	1/2" LOCKWASHER, Z/P	10
10	H2-0500HN	1/2" NUT, Z/P	10
11	AB118242SLHPFWHD	mast adapter 2.37"Od to strlnk hp flat wedge , z/p	1
12	H5-0500-125SHCPZ	1/2" x 1-1/4" SQ. HD CUP POINT SET SCREW, Z/P	2
13	H2-0500JN	1/2" JAM NUT, Z/P	2

#### PROPRIETARY AND CONFIDENTIAL

THE INFORMATION CONTAINED IN THIS DRAWING IS THE SOLE PROPERTY OF BAIRD SUPPORTING SYSTEMS. ANY REPRODUCTION IN PART OR AS A WHOLE WITHOUT THE WRITTEN PERMISSION OF BAIRD SUPPORTING SYSTEMS IS PROHIBITED.



UNLESS OTHERWISE SPECIFIED:

DIMENSIONS ARE IN INCHES TOLERANCES: FRACTIONAL±

ANGULAR: MACH± BEND ± TWO PLACE DECIMAL ±
THREE PLACE DECIMAL ±

DO NOT SCALE DRAWING

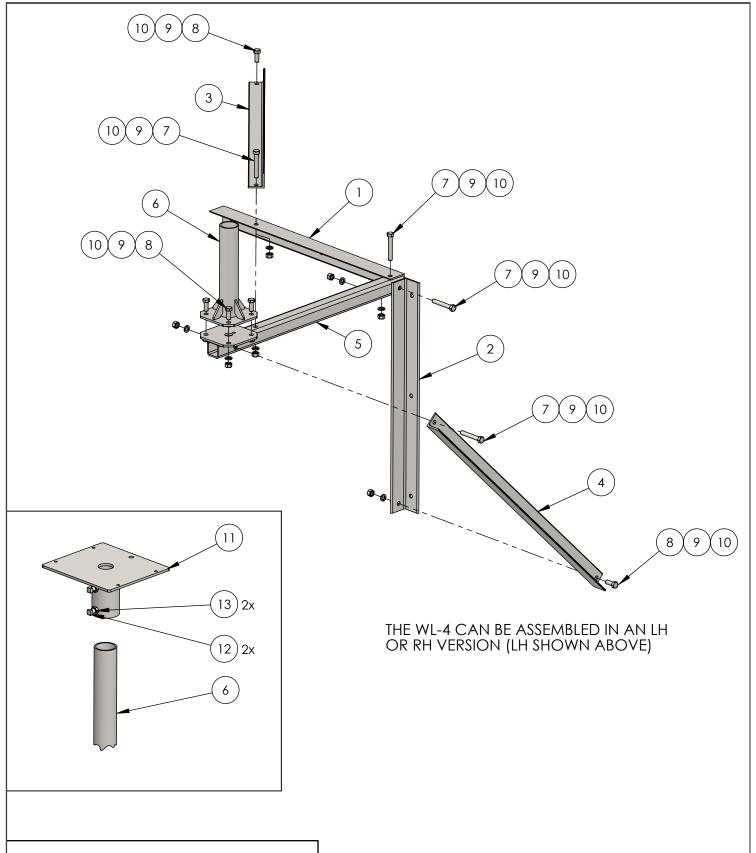
### **BAIRD MOUNTING SYSTEMS**

WATERLOO, IA 50703 PHONE: 319-233-3561 SALES@BAIRDMOUNTS.COM

WL-4 WALL MOUNT w/ 2.37"OD MAST AND ADAPTER FOR SL HP WEDGE

DRAWN BY	DATE			
JK	03/14/24			
MATERIAL	FINISH HDG			
STEEL				
DWG. PURPOSE	SHEET	SCALE		
INST	1OF3	_		
PART. NO.		-		
WI 4-237X (O)-SI HPA				

DWG. NO. WL4-237X(0)-SLHPA INSTRUCTIONS



#### PROPRIETARY AND CONFIDENTIAL

THE INFORMATION CONTAINED IN THIS DRAWING IS THE SOLE PROPERTY OF BAIRD SUPPORTING SYSTEMS. ANY REPRODUCTION IN PART OR AS A WHOLE WITHOUT THE WRITTEN PERMISSION OF BAIRD SUPPORTING SYSTEMS IS PROHIBITED.



WWW.BAIRDMOUNTS.COM

UNLESS OTHERWISE SPECIFIED:

DIMENSIONS ARE IN INCHES
TOLERANCES:
FRACTIONAL±
ANGULAR: MACH± BEND±
TWO PLACE DECIMAL±
THREE PLACE DECIMAL±

DO NOT SCALE DRAWING

## **BAIRD MOUNTING SYSTEMS**

WATERLOO, IA 50703 PHONE: 319-233-3561 SALES@BAIRDMOUNTS.COM

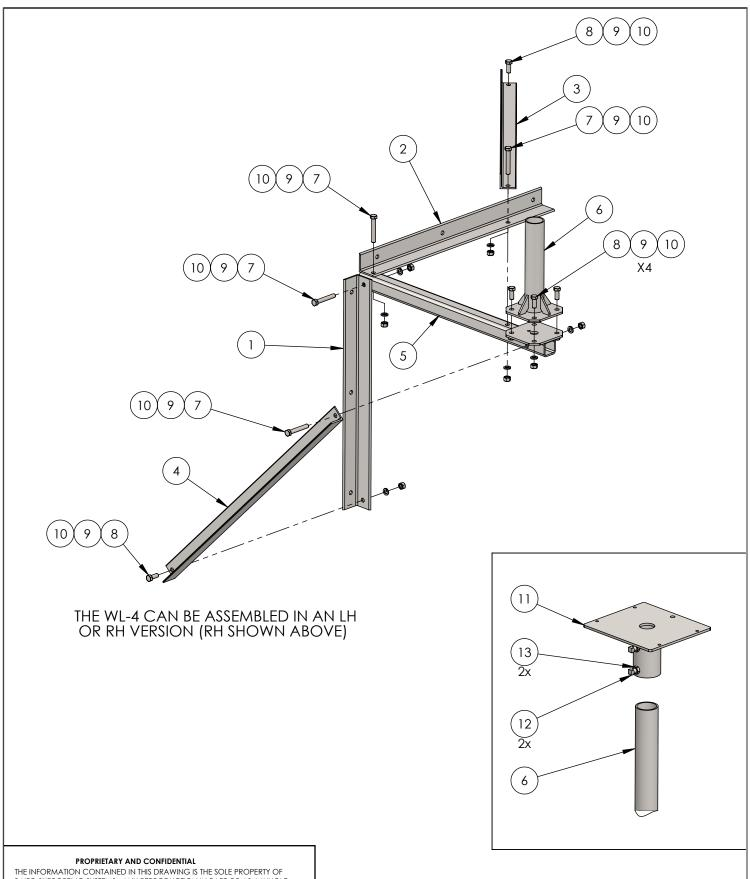
TITLE:

WL-4 WALL MOUNT w/ 2.37"OD MAST AND ADAPTER FOR SL HP WEDGE

	DRAWN BY	DATE	
	JK	03/14/24	
	MATERIAL	FINISH	
	STEEL	HDG	
	DWG. PURPOSE	SHEET	SCALE
	INST	2OF3	_
П	PART NO		

PART. NO. WL4-237X(0)-SLHPA

DWG. NO. WL4-237X(0)-SLHPA INSTRUCTIONS



THE INFORMATION CONTAINED IN THIS DRAWING IS THE SOLE PROPERTY OF BAIRD SUPPORTING SYSTEMS. ANY REPRODUCTION IN PART OR AS A WHOLE WITHOUT THE WRITTEN PERMISSION OF BAIRD SUPPORTING SYSTEMS IS PROHIBITED.



www.bairdmounts.com

UNLESS OTHERWISE SPECIFIED:

DIMENSIONS ARE IN INCHES
TOLERANCES:
FRACTIONAL ±
ANGULAR: MACH ± BEND ±
TWO PLACE DECIMAL ±
THREE PLACE DECIMAL ±

DO NOT SCALE DRAWING

## **BAIRD MOUNTING SYSTEMS**

WATERLOO, IA 50703 PHONE: 319-233-3561 SALES@BAIRDMOUNTS.COM

TITLE:

WL-4 WALL MOUNT w/ 2.37"OD MAST AND ADAPTER FOR SL HP WEDGE

DRAWN BY JK	03/14/24		
MATERIAL	FINISH		
STEEL	HDG		
DWG. PURPOSE	SHEET	SCALE	
INST	3OF3	_	
PART. NO.		-	
\\\\\\\\\\\\\\\\\\\\\\\\\\\\\\\\\\\\\\			

WL4-237X(0)-SLHPA
DWG. NO.
WL4-237X(0)-SLHPA INSTRUCTIONS

REV. 03/2024